

How to manage HP Applications Center settings

Settings

HP Applications Center Help Center ¢ Ö Settings Dashboard Orders Customers Templates Content Applications Primers R 🙆 Log Out Dashboard Younique HP premises Access to your orders and enable Web Apps, for your day-to-day productivity and creative activities, including automatic PDF ready2print Barcelona file generation. Orders Summary WallArt suite apps 360 New orders View all>> Order: #211917 02/2/17 07:43 é X-banner \$ 25.84 N Order: #211544 Roller 01/31/17 16:33 \$ 32.30 Create Wallcoverings Canvas Posters Order: #211520 01/31/17 14:56 \$ 287.82 Wallnaper D Order: #211305 01/31/17 00-02 \$ 120.85 Cutout (hp) HP Applications Center Help Center o Younique Dashboard Orders Customers Templates Content Applications Stats Settings Settings **Company settings** Company settings Access information Printers & RIP information. Name * YouNique System configuration Workflow integration Email * youniquedeco@gmail.com Application settings Change password Tablet application Allow customers to choose language Content providers English ~ Default language Web integration PSP Code 9EDB69 led to connect the tablet App as well as redirection or RIP. Company information Company name * Younique Address HP premises Street name * Barcelona City * 08174 ZIP code * Country * Spain ~ Select your Time Zone ~ Time zone Contact info Same as access email Commercial email

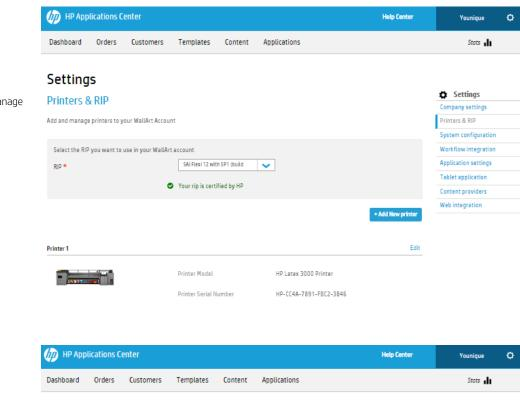
You will find the settings clicking on your account name and on the top right corner of the interface

Company Settings

Here you will be able to fill in information regarding your company, including:

- Name
- Contact information, including social media and address

Company logo



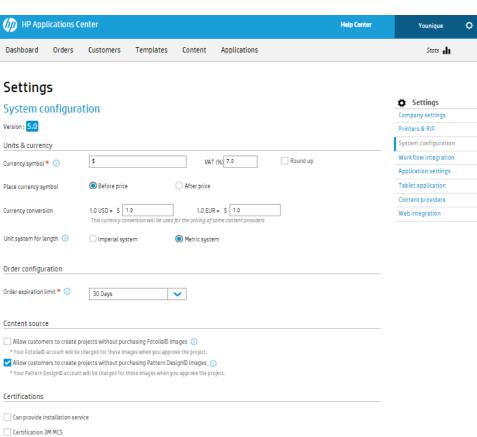
Printers & RIP

In this tab you will be able to manage your RIP version and printers

System configuration

Here you can configure:

- Currency
- Unit system
- Order expiration
- Content sources availability



Workflow integration


Management of your workflow can be made here, specifically:

- JDF connectivity
- Job redirection
- Redirections and URLs
- Email notifications
- Order expiration
- Content sources availability

HP Applicati	ions Ce	enter				Help Center	Younique	
Dashboard Or	ders	Customers	Templates	Content	Applications		Stats	
Settings								
5							Settings	
Workflow int	egrat	tion					Company settings	
IDF connection							Printers & RIP	
https://jdf.hpwallart.	.com/you	nique					Workflow integration	4
Enable JDF connecti	vity 🕕						Application settings	ľ
Enable JDF authenti		D					Tablet application	
Use single page PDF	in JDF jo	b ticket 🕕					Content providers	
Connect to another Prir							Web integration	
Enable redirection	0							
All orders		O Specific or	ders					
WallArt code for	the recip	vient Print Service	Provider: B2D	2EC Support	Team Available in <u>Company Settings</u>			
Apps configuration								
Redirection after closi	ng							
Designer 🕕		When designer clos	ses you will be redired	cted to this page				
URL identifier * 🕕		younique						
Ŭ			ny name into the URI	 L when vour apps (are open			
			e.hpwallart.com/Cor					
e-mail notifications:		Receive emai	l on project initiatio	n 🕕				
HP Applica	tions C	enter				Help Center	Younique	
Dashboard O	rders	Customers	Templates	Content	Applications		Stats	
Settings								
-							Settings	

Applications settings

Production settings, customization of the designers and media substrates can be managed through this tab.



Content providers

Configure and activate the different Content providers available in HP Applications Center:

- Fotolia ©
- Patter Design ©
- Instagram
- Dropbox

нр ар	plications Co	enter					Help Center	Younique	
Dashboard	Orders	Customers	Template	s Content	Applications			Stats	
Settin	js								
Content	providers							Settings	
content	providers	,						Company settings	
Available acc	ounts							Printers & RIP	
								System configuration	
	Fotolia		Settings		Instagram	Settings		Workflow integration	
\mathbf{O}	Royalty free s	tock provider			Online photo sharing service			Application settings	
•	Status: Not lo	gged						Tablet application	-
								Content providers	
								Web integration	
	Dropbox		Settings		Pattern Design	Settings			
22	Simplify Your	Life			Personalized patterns				
\sim					Status: Logged in				

Web integration

Access all the documentation and credentials regarding how HP Applications Center is integrated into your website.

🕼 НР Арр	lications C	enter				Help Center	Younique		¢
Dashboard	Orders	Customers	Templates	Content	Applications		Stats	h	
Setting	s								
							Settings		
Web integ	fration						Company settings		
These are the res	ources needed	for you to integrate	e the HP WallArt Suit	te into an exterr	nal website.		Printers & RIP		
							System configurat	ion	
Need to	know more	? Go to develope	ers page				Workflow integrat	ion	
							Application setting	Is	
External link							Tablet application		
	-	tomers to open apps en apps from your	from a link or a butto webpage.	n.					
Wallcove	erings	https://designer.	.hpwallart.com/you	nique?external_	link=true&sku=WA_WC				
Canvas		https://designer.	.hpwallart.com/you	nique?external_	link=true&sku=WA_CA				
Posters		https://designer.	.hpwallart.com/you	nique?external_	link=true&sku=WA_WP				
Wall Dec	als	https://designer.	.hpwallart.com/you	nique?external_	link=true&sku=WA_WD				
Rollup		http://designer.v external_link=tro	wraps.hpwallart.con ue&gsku=RLUP	n/younique?					
Posters		http://designer.v external_link=tru	wraps.hpwallart.com ue&sku=WA_WP	n/younique?					
Banner		http://designer.v external_link=tro	vraps.hpwallart.com ue&sku=BANR	n/younique?					
Docu	mentation an	nd good practices a	about External Link	k					